SIRENA 2017 DECK PLAN

STATEROOM COLOR LEGEND OS VS PH1 PH2 PH3 A1 A2 A3 B1 B2 C1 C2 D E F G

SHIPS' SPECIFICATIONS

Year Built: 1999 • Year Refurbished: 2016


Gross Tonnage: 30,277 • Length: 593.7 feet • Beam: 83.5 feet • Cruising Speed: 18 knots • Guest Decks: 9 Guest Capacity (Double Occupancy): 684 • Staff Size: 400 • Guest-to-Staff Ratio: 1.71 to 1

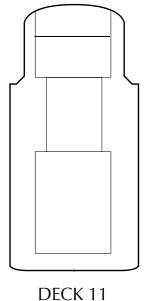
#I Restrooms E Elevator <u> </u>Launderette OV Obstructed Views

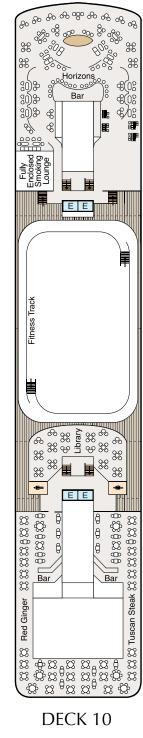
SYMBOL LEGEND

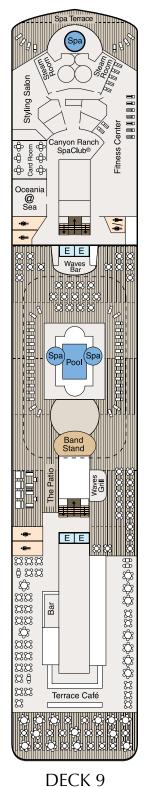
Quad with Pullman \star \star Quad with Sofabed II Connecting Staterooms

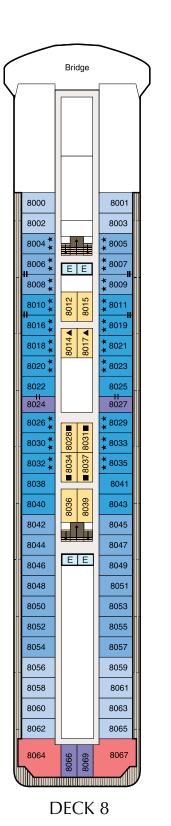
▲ Triple with Pullman \bigstar Triple with Sofabed કે.Wheelchair Accessible Nationality of Officers: European • Country of Registry: Marshall Islands

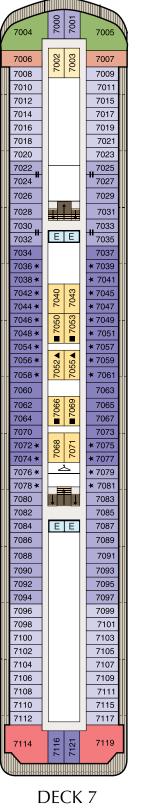


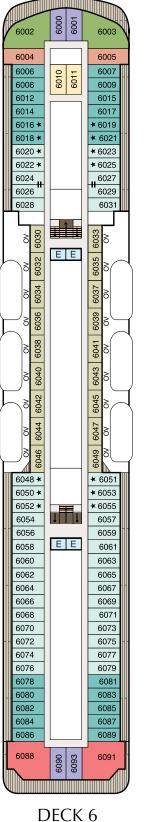


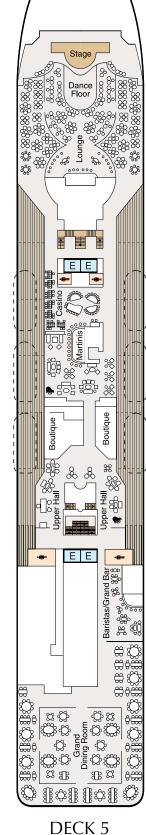














concierge level (A1, A2 & A3)



